

ExhibitNow 2106 INVITA® 46" Angle, INVITA® 20ft Straight with Monitor Cutout, INVITA® 46" Angle and RALLY Table


This PDF template can be opened directly in Adobe Illustrator. You can design right on the "DESIGN HERE" layer, or copy each individual template into the software program of your choice.

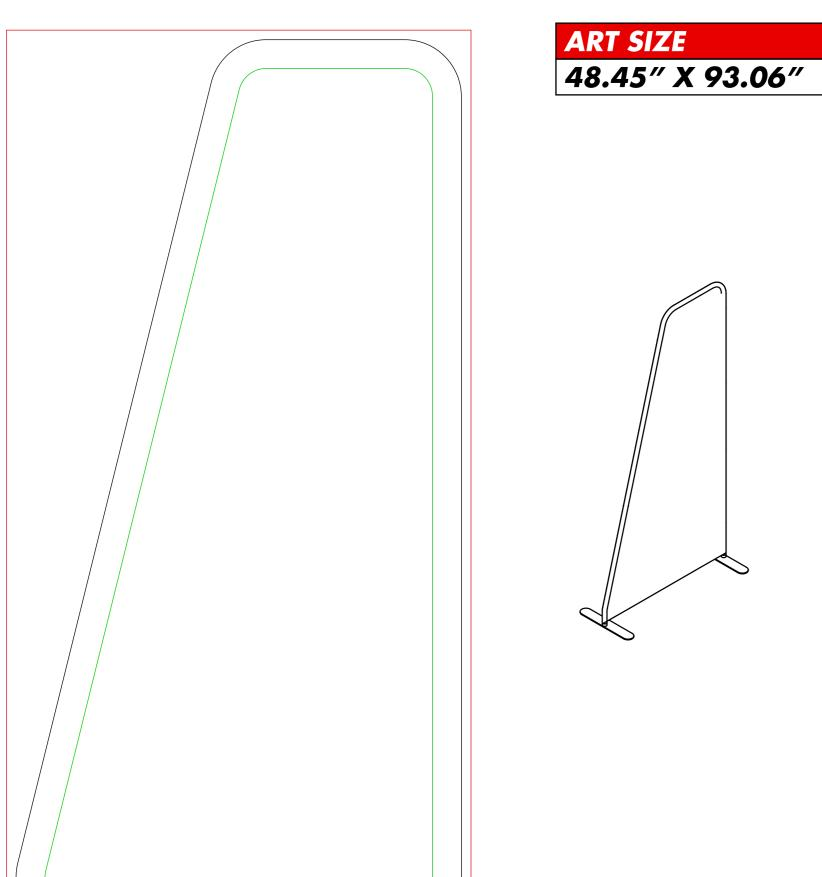
Use this template to setup your 20' Invita display Art Reference **B**

Rally Counter D Use this template to setup your 46" Angled Invita 2 display

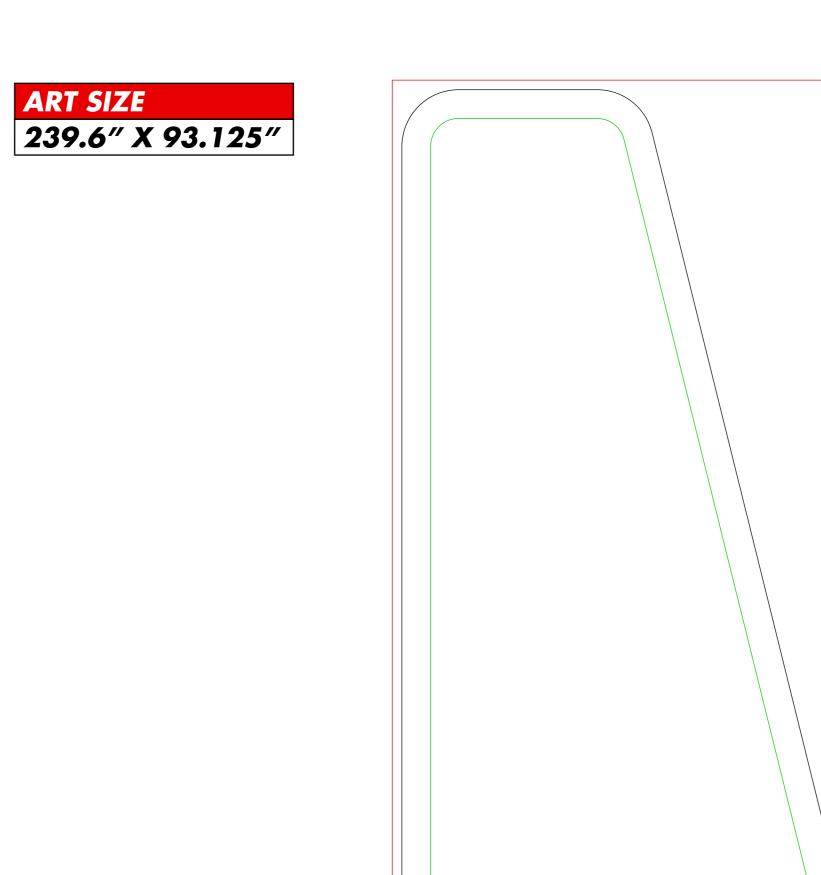
20' Invita B

Use this template to setup your 46" Angled Invita 1 display Art Reference A

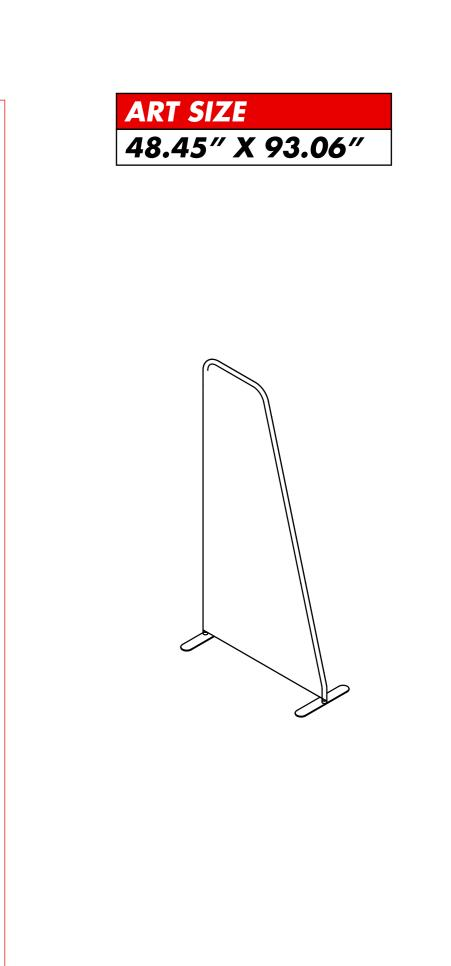








46" Angled Invita A



ART SIZE - This area contains all necessary bleed but, DOES NOT GET COMPLETELY CUT OFF. MUST FILL WITH BACKGROUND ART!

Any art in this area can potentially be cut off, hidden or distorted in the finishing process.

SAFE ART AREA - Keep all logos, text and critical art in this area.

46" Angled Invita C

Please supply native packaged art files (NOT PDFs).

All necessary bleed is built into the given art size. Leave any PANTONE Colors as PMS callouts.

 GENERAL ART INSTRUCTIONS:
 Do not embed images - supply linked images
 Use PhotoShop EPS links with JPEG Max Encoding for flat raster files & TIFF or PNG for layered rasters Resolution should be 100 ppi at final physical size Convert all fonts to outlined artwork
Best Black=RGB 0-0-0 or CMYK 100-100-100

Type your Pantone colors at the red x's, and fill that color in the square to the left. If no Pantone colors are listed, the color will print "as supplied" with no guarantee to color accuracy.

PANTONE COLOR	
X	X
X	X
X	X



Use this template to setup your Rally counter

Art Reference **D**

